NORTH RIVER COMMERCE CENTER

4471 N. Access Rd. Chattanooga, TN

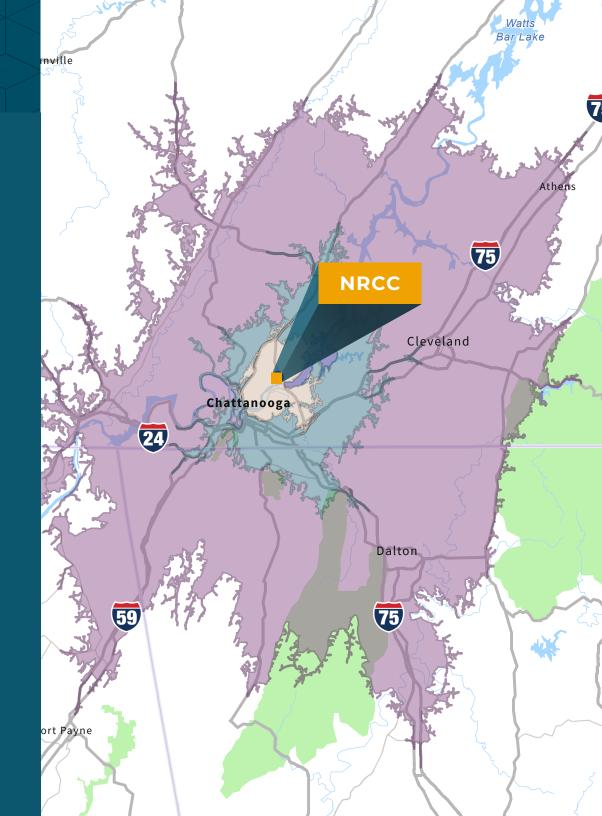


REGIONAL REACH

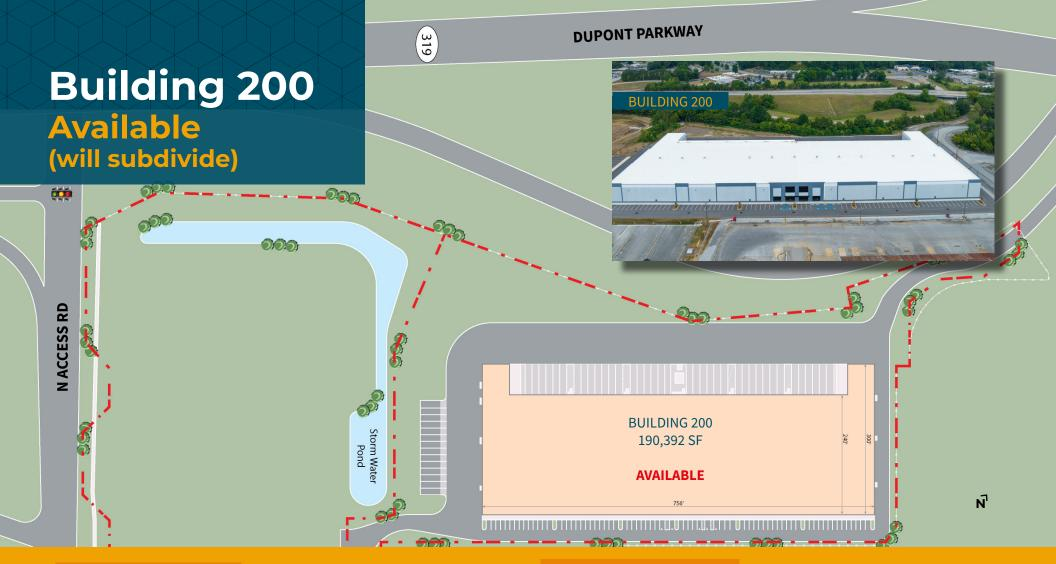
North River Commerce Center is a new Class A industrial development on 88.18 acres, consisting of two existing buildings, one build-to-suit opportunity and two additional outparcels with up to 190,392 SF in building 200 available immediately.

Located just 1.4 miles from Highway 153 and 9.4 miles from I-24, North River Commerce Center is well-positioned within the rapidly growing Chattanooga MSA, known as the "Gateway to the Southeast." Proximity to the junction of three major interstates provides superior access to Atlanta, Nashville, Birmingham, Knoxville, and the greater Midwest. From this location, 15.5 million consumers can be reached within a 3-hour drive.

DRIVETIME	15 MINUTES	30 MINUTES	60 MINUTES
Total Population (2023)	108,130	413,520	928,068
% Increase Since 2010	6.91%	11.26%	8.21%
Civilian Labor Force	54,843	200,607	425,175
Average Household Income	\$100,132	\$103,414	\$93,329
% Pop with Bachelor's Degree	24.90%	23.30%	17.70%



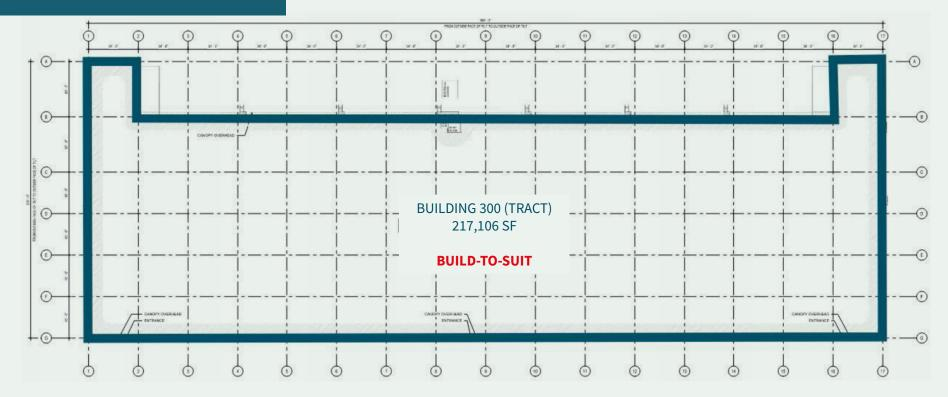
Building Park Site Plan Building Park BUILDING 200 190,392 SF **AVAILABLE**²² **DUPONT PKWY** Building 200 319 **BUILDING 300 (TRACT)** 217,106 SF **BUILDING 100 AVAILABLE FULLY LEASED** N ACCESS RD



Total SF	190,392 SF
Office SF	BTS
Acreage	12.88
Year Built	2024
Clear Height	32'-36'
Construction Type	Pre-cast concrete panels
Dock-High Doors	39

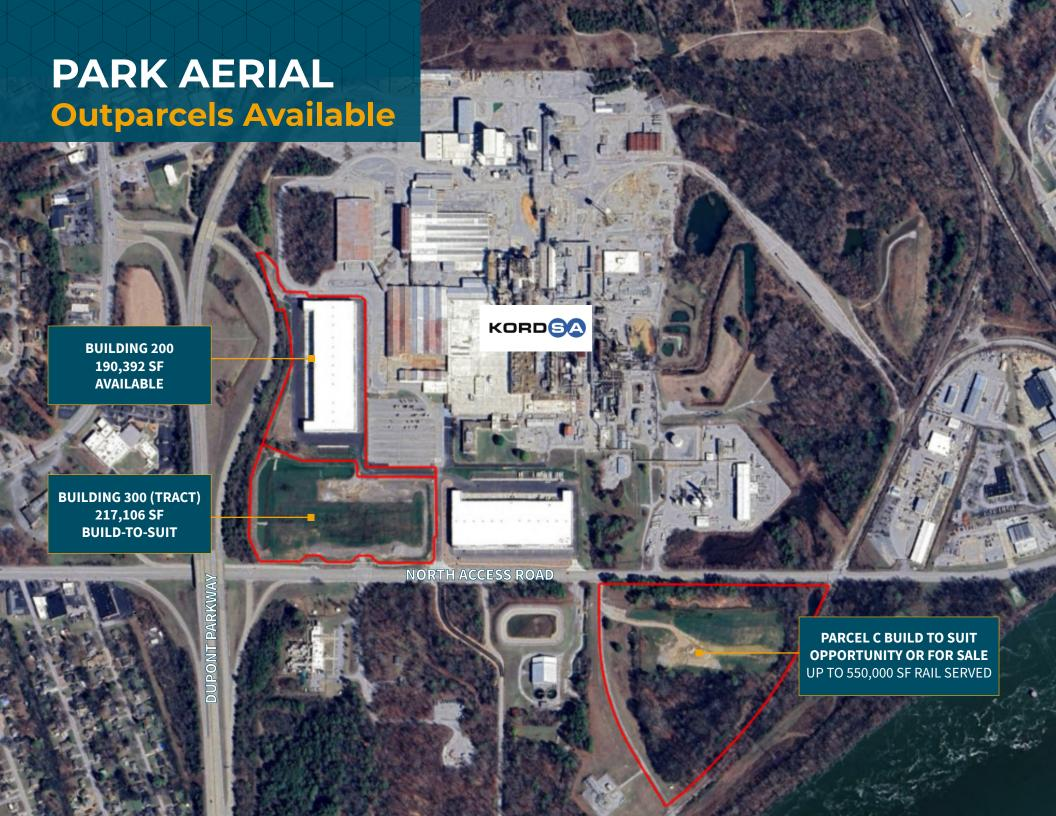
Building Depth	300' with side extensions
Truck Court Depth	135' 60' concrete
Auto Parking	75 spaces
Trailer Parking	14 spaces
Column Spacing	45'X54' with 60' speed bay
Lighting Fire Prevention	LED ESFR
Drive-In Doors	2

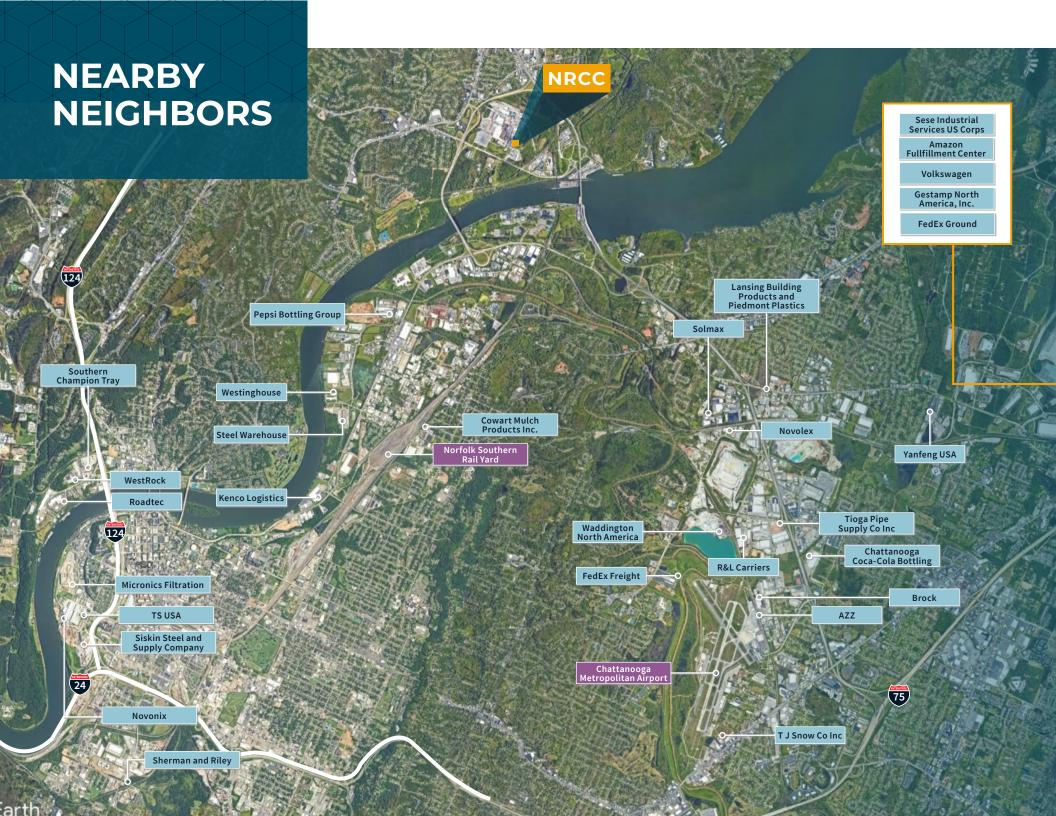
Building 300 Build-to-Suit



Total SF	217,106 (BTS)
Office SF	BTS
Acreage	12.88
Year Built	TBD
Clear Height	32'-36'
Construction Type	Pre-cast concrete panels
Dock-High Doors	46

Building Depth	300' with side extensions
Truck Court Depth	135' 60' concrete
Auto Parking	BTS
Trailer Parking	BTS
Column Spacing	45'X54' with 60' speed bay
Lighting Fire Prevention	LED ESFR
Drive-In Doors	2





COMMERCE CONNECTED

DISTANCES

HIGHWAY 153	1.4 miles
DTN CHATTANOOGA	7.6 miles
AIRPORT	7.9 miles
I-24	9.4 miles
I-75	8 miles
I-59	21.3 miles

Although information has been obtained from sources deemed reliable, neither Owner nor JLL makes any guarantees, warranties or representations, express or implied, as to the completeness or accuracy as to the information contained herein. Any projections, opinions, assumptions or estimates used are for example only. There may be differences between projected and actual results, and those differences may be material. The Property may be withdrawn without notice. Neither Owner nor JLL accepts any liability for any loss or damage suffered by any party resulting from reliance on this information. If the recipient of this information has signed a confidentiality agreement regarding this matter, this information is subject to the terms of that agreement. ©2025 Jones Lang LaSalle IP, Inc. All rights reserved.



JOHN TUGMAN RISE PARTNERS

+1 /23 /86 ///6

itugman@risepartners.net

WILSON MCGINNESS RISE PARTNERS

+1 423 290 0237

wmcginness@risepartners.net

AUSTIN KRIZ

+1 404 995 2238

